

Senior Resources Advisory Board Agenda March 5, 2024

Chair John E. Brown

Member Karen Reed Member James Curington Member Allen Jones Member Tom Hubbard City Manager Mike DaRoza

The City Commission will conduct a Senior Resources Advisory Board
At 4:30 PM

to address the item(s) below.

Meeting Date: March 5, 2024

Meeting Location: James A Lewis Commission Chambers

15100 NW 142 Ter.

Notice given pursuant to Section 286.0105, Florida Statutes. In order to appeal any decision made at this meeting, you will need a verbatim record of the proceedings. It will be your responsibility to ensure such a record is made.

SENIOR RESOURCES ADVISORY BOARD MEETING AGENDA

CALL TO ORDER

INVOCATION

PLEDGE TO THE FLAG

APPROVAL OF THE AGENDA

- I. OLD BUSINESS
 - A. Parliamentary Procedures Review

- B. Election of Vice Chair
- C. 2024 SRAB Calendar
- D. Collaborate with Parks & Recreation Department Regarding Social Activities and Field Trips


II. NEW BUSINESS

- E. December 6, 2023, Senior Resources Advisory Board Minutes
- F. Survey of Senior Community

III. BOARD COMMENTS/DISCUSSION

IV. CITIZENS COMMENTS

ADJOURN



Board/Committee Agenda Item

MEETING DATE: 3/5/2024

SUBJECT: Parliamentary Procedures Review

PREPARED BY: LeAnne Williams, Deputy City Clerk

RECOMMENDED ACTION: Receive the Presentation.

Summary

Parliamentary Procedure is the body of rules, ethics and customs governing, among other thing, meetings. The City of Alachua has established such rules for all of its boards and committees.

This presentation will introduce the SRAB to the basics of parliamentary procedure.

ATTACHMENTS:

Description

Parliamentary Procedures

Parliamentary Procedure



What is parliamentary procedure?

The rules that help us maintain order and ensure fairness in all decision-making processes.

What are Robert's Rules of Order?

Codification of general present-day parliamentary procedures.

Basic Principles

- Someone must facilitate meetings and maintain order (the presiding officer)
- All members have a right to bring up ideas
- Members should come to an agreement about what course of action to take
- The majority rules, but the basic rights of the minority are always protected by assuring them the right to speak and to vote
- Parliamentary procedure enables members to take care of business in an efficient manner while maintaining order
- It ensures everyone get the right to speak and to vote
- Takes up business one item at a time and promotes courtesy, justice, and impartiality

The Presiding Officer

- The presiding officer (often referred to as "the chair") is the person who conducts the meeting
- The presiding officer is a role not a position. This means that the presiding officer is the person who occupies the chair at a given instant of time. (during the meetings)
- The general duties of the presiding officer are:
 - To call the meeting to order at the **scheduled time**, not before
 - If a quorum is not present, the meeting it to be canceled
 - To announce the business that is to come before the body
 - To recognize members who wish to speak
 - To state and put to vote all question that come before the body
 - To enforce the rules relating to debate
 - To decide all questions of order
 - To declare the meeting adjourned

Promoting Courtesy

- Members should refer to each other in a cordial and courteous manner, for example:
 - "the previous speaker" or "Miss Smith"
- All remarks are made through and to the chair
- If a motion is out of order the chair should state: "The motion is out of order"
- Only major infraction of rules are corrected

Order of Business

- Commonly referred to as an agenda, the order of business is the sequence of general business items that will be addressed in the meeting
- The order of business or agenda must be adopted by the body prior to addressing business.
- The standard order of businessincludes:
 - Call to Order
 - Invocation
 - Pledge to the Flag
 - Approval of Agenda
 - Agenda
 - Council Comments
 - Adjournment
- Different organizations may establish their own standard order of business pursuant to their by-laws.

Motions 101

Motions

- A motion is a formal proposal that recommends a course of action that the body should take
- A motion contains three basic pieces of information:
 - Who: References who is authorized or directed
 - What: References the action to be taken
 - When: References the timeframe in which the action is to be taken
- Only one motion can be considered at a time.
- Once a motion has been made and seconded, it must be acted upon before another motion is considered
- The chair may not make or second a motion

Making A Motion


- To make a motion, the maker shouldsay:
 - "I move that..." or "I moveto..."
- Never say "I make a motion to..."
- A motion must be seconded by another member to stand
- A second merely implies the seconder of the motion agrees the body should consider/discuss the motion on the floor not necessarily that he/she supports the motionitself.
- Once a motion is made and properly seconded, the chair should open the floor for comments from citizens present.
- Once all citizens have commented the chair should restate the motion, which means the motion belongs to the board and no longer to the maker of the motion.
- After the motion belongs to the board the chair puts the motion to a vote by saying: "All those in favor say Aye..... All opposed say Nay".
- After the vote is tallied, the chair rules on which side won the vote.

Amending A Motion

- Amending a motion means to modify a pending motion in some manner prior to voting on the pending motion.
- An amendment must be related to the pending motion and have a relevant bearing on the meaning of the pending motion.
- There are three basic processes for amending a motion:
 - To insert or to addwords
 - To strikeout words
 - To strikeout and insertwords
- The amended motion requires a second and the floor should be opened for public comment after amended motion stands
- The amendment requires a majority vote to adopt

Summary

- The chairperson runs themeeting
- The meeting starts when the chairperson calls the meeting to order
- If a motion is to stand for discussion, someone has to "second" it
- If the motion is to be changed, someone must make a motion to amend.
- At the end, the chairperson will take a vote. Majority wins.



Board/Committee Agenda Item

MEETING DATE: 3/5/2024 **SUBJECT:** Election of Vice Chair

PREPARED BY: LeAnne Williams, Deputy City Clerk

RECOMMENDED ACTION: Elect a vice chairperson.

Summary


At the December meeting, the election of Vice Chair was deferred to a meeting date certain. The Senior Resources Advisory Board chairperson and vice chairperson serve one-year terms. City Code Section 2-953 provides the process for election of chair and vice chair. Both positions are to be elected from among the voting members of the SRAB.

The SRAB can make the election via voice vote or by ballot confirmed with a voice vote. A ballot has been provided if the SRAB desires to use it for electing a vice chair.

ATTACHMENTS:


Description

Ballot for Vice Chair - Name



Ballot for Vice Chair of the Senior Resource Advisory Board

Signature	
	March 05, 2024
Please check mark one (1)	
Reed, Karen	
Jones, Allen	
Hubbard, Tom	
Curington, Jim	



Board/Committee Agenda Item

MEETING DATE: 3/5/2024 SUBJECT: 2024 SRAB Calendar

PREPARED BY: LeAnne Williams, Deputy City Clerk

RECOMMENDED ACTION:

Approve the Proposed 2024 SRAB Meeting Calendar.

Summary

The 2024 SRAB Meeting Calendar is proposed on a quarterly bases, at 4:30 p.m.

ATTACHMENTS:

Description

□ 2024 Calendar

2024

January									
Su	Мо	Tu	We	Th	Fr	Sa			
	1	2	3	4	5	6			
7	8	9	10	11	12	13			
14	15	16	17	18	19	20			
21	22	23	24	25	26	27			
28	29	30	31						

April									
Su	Мо	Tu	We	Th	Fr	Sa			
	1	2	3	4	5	6			
7	8	9	10	11	12	13			
14	15	16	17	18	19	20			
21	22	23	24	25	26	27			
28	29	30							

July								
Su	Мо	Tu	We	Th	Fr	Sa		
	1	2	3	4	5	6		
7	8	9	10	11	12	13		
14	15	16	17	18	19	20		
21	22	23	24	25	26	27		
28	29	30	31					

	October							
Su	Мо	Tu	We	Th	Fr	Sa		
		1	2	3	4	5		
6	7	8	9	10	11	12		
13	14	15	16	17	18	19		
20	21	22	23	24	25	26		
27	28	29	30	31				

February								
Su	Мо	Tu	We	Th	Fr	Sa		
				1	2	3		
4	5	6	7	8	9	10		
11	12	13	14	15	16	17		
18	19	20	21	22	23	24		
25	26	27	28	29				

	Мау								
Su	Мо	Tu	We	Th	Fr	Sa			
			1	2	3	4			
5	6	7	8	9	10	11			
12	13	14	15	16	17	18			
19	20	21	22	23	24	25			
26	27	28	29	30	31				

	August							
Su	Мо	Tu	We	Th	Fr	Sa		
				1	2	3		
4	5	6	7	8	9	10		
11	12	13	14	15	16	17		
18	19	20	21	22	23	24		
25	26	27	28	29	30	31		


	November							
Su	Мо	Tu	We	Th	Fr	Sa		
					1	2		
3	4	5	6	7	8	9		
10	11	12	13	14	15	16		
17	18	19	20	21	22	23		
24	25	26	27	28	29	30		

March								
Su	Мо	Tu	We	Th	Fr	Sa		
					1	2		
3	4	5	6	7	8	9		
10	11	12	13	14	15	16		
17	18	19	20	21	22	23		
24	25	26	27	28	29	30		
31								

	June							
Su	Мо	Tu	We	Th	Fr	Sa		
						1		
2	3	4	5	6	7	8		
9	10	11	12	13	14	15		
16	17	18	19	20	21	22		
23	24	25	26	27	28	29		
30								

September						
Su	Мо	Tu	We	Th	Fr	Sa
1	2	3	4	5	6	7
8	9	10	11	12	13	14
15	16	17	18	19	20	21
22	23	24	25	26	27	28
29	30					

December								
Su	Мо	Tu	We	Th	Fr	Sa		
1	2	3	4	5	6	7		
8	9	10	11	12	13	14		
15	16	17	18	19	20	21		
22	23	24	25	26	27	28		
29	30	31						



Board/Committee Agenda Item

MEETING DATE: 3/5/2024

SUBJECT: Collaborate with Parks & Recreation Department Regarding Social Activities and Field Trips


PREPARED BY: LeAnne Williams, Deputy City Clerk

RECOMMENDED ACTION:

Receive information from Recreation and Culture Director Messina.

Summary

At the December 2023 meeting, the Board requested that Recreation and Culture Director Damon Messina come and discuss the new plans for seniors at the Parks Department.



Board/Committee Agenda Item

MEETING DATE: 3/5/2024

SUBJECT: December 6, 2023, Senior Resources Advisory Board Minutes

PREPARED BY: LeAnne Williams, Deputy City Clerk

RECOMMENDED ACTION: Approve the minutes.

Summary

December 6, 2023, Senior Resources Advisory Board Minutes

ATTACHMENTS:

Description

□ Minutes



Senior Resources Advisory Board Minutes December 6, 2023

Chair John E. Brown

Member Karen Reed Member James Curington Member Allen Jones Member Tom Hubbard City Manager Mike DaRoza

Senior Resources Advisory Board At 5:00 PM

Meeting Date: December 6, 2023

Meeting Location: James A Lewis Commission Chambers

15100 NW 142 Ter.

Notice given pursuant to Section 286.0105, Florida Statutes. In order to appeal any decision made at this meeting, you will need a verbatim record of the proceedings. It will be your responsibility to ensure such a record is made.

SENIOR RESOURCES ADVISORY BOARD MEETING AGENDA

CALL TO ORDER

John E. Brown, Chair

INVOCATION

John E. Brown, Chair

PLEDGE TO THE FLAG

John E. Brown, Chair

APPROVAL OF THE AGENDA

Member Jim Curington moved to approve the agenda as amended; seconded by Member Allen Jones.

Passed by unanimous consent.

I. OLD BUSINESS

II. NEW BUSINESS

A. June 07, 2023, Senior Resources Advisory Board Minutes

Member Curington moved to approve the June 7, 2023, Senior Resources Advisory Board minutes; seconded by Member Tom Hubbard.

Passed by unanimous consent.

B. Parliamentary Procedures Review

Deferred to date certain March 5, 2024.

C. Sunshine Law and Public Records Presentation

Received and filed.

D. Election of Chair and Vice Chair

Member Hubbard moved to appoint Member Brown to Chair; seconded by Member Curington.

Passed by unanimous consent.

Member Curington moved to postpone the election of vice chair until next meeting date certain March 5, 2023; seconded by Member Hubbard.

Passed by unanimous consent.

E. 2024 SRAB Calendar

Member Hubbard moved to postpone the approval to the SRAB Calendar to next meeting date certain March 5, 2023; seconded by Member Jones.

Passed by unanimous consent.

F. Health and Fitness

Received and filed.


G. Programs for Personal Safety Awareness

Received and filed.

H. Collaborate with Parks & Recreation Department Regarding Social Activities and Field Trips Received and filed.

IV. CITIZENS COMMENTS							
ADJOURN							
Member Curington moved to adjourn; seconded by Member Hubbard.							
Passed by unanimous consent.							
Time of adjournment: 6:11							
ATTEST:	SENIOR RESOURCES ADVISORY BOARD OF THE CITY OF ALACHUA, FLORIDA						
Presiding Officer	Staff Liaison						

III. BOARD COMMENTS/DISCUSSION



Board/Committee Agenda Item

MEETING DATE: 3/5/2024

SUBJECT: Survey of Senior Community

PREPARED BY: LeAnne Williams, Deputy City Clerk

RECOMMENDED ACTION:

Compare and compile results for a more streamlined survey.

Summary

The SRAB was tasked with reviewing the survey and striking items they see as ineffective for advancing their vision and goals.

ATTACHMENTS:

Description

- □ 2022_Alachua_Senior_Community_Survey
- Results of Survey



We would like to find out more about our senior community and what you'll need as you get older to make our community an even more great place to live. Your input is very important and we would greatly appreciate your participation in this survey.

How long h	ave you lived in our community?
	Less than 5 years 5 years but less than 15 years 15 years but less than 25 years 25 years but less than 35 years 35 years but less than 45 years 45 years or more
How long h	ave you lived in your current residence?
	Less than 5 years 5 years but less than 15 years 15 years but less than 25 years 25 years but less than 35 years 35 years but less than 45 years 45 years or more
How would	you rate your current community as a place for people to live as they age?
	Excellent Very good Good Fair Poor

Some people find that they need or want to move out of their community as they getolder. If you were to consider moving out of your current community, would the following be a major factor, a minor factor, or not a factor at all in your decision to move?

a.	Your pe	ersonal safety or security concerns	Major factor	Minor factor	Not a factor	Not sure
b.	•	g to move to an area that has better are facilities	П	П	П	
c.		g to be closer to family				
d.	-	g more access to public		_		
٠.		tation				
e.	Wanting	g to live in a different climate				
f.	cost of l	g to live in an area that has a lower iving				
g.	•	g to live in an area with better nities for social interaction				
Н	ow impo	rtant is it for you to remain in your curr	rent comr	nunity for as l	long aspossi	ible?
		Extremely important Very important Somewhat important Not very important Not at all important				
		he following types of homes best descr	ibes when	re you current	tly live?	
	0000000	Single family house Two family house that has two sepa Townhouse or row house Apartment Condominium or coop Mobile home Senior housing or assisted living fac Some other type of living arrangement	ility	g units		

	arrangemen	it like living with a family mem	ber or frien	nd?			
	0	Own Rent Neither own nor rent but live	with adult	child or othe	rs		
	How impor	tant is it for you to be able to li	ve independ	dently in you	r own hom	e asyou ag	ge?
	000	Extremely important Very important Somewhat important Not very important Not at all important					
	Some people find that they need to make modifications to their residence to enablethem to stay there for as long as possible. Does your current residence need any major repairs, modifications, or changes to enable you to stay there for as long as possible?						
		Yes No Not sure					
	Would you following?	rate your community as excelle	ent, very goo	od, good, fair	, or poor o	nhaving th	e
a.	for pedestrian	t are in good condition, safe s, and accessible for r other assistive mobility	Excellent	Very good	Good	Fair	Poor
b. c.	intersections f Audio and visu	ssible, safe streets and or all usersal pedestrian crossings	<u> </u>				
d.e.f.	pedestrians Well-maintain Easy to read t	ed streets	0		0		0 0 0
g.	-	d limits ate your community as exceller	nt, very goo	d, good, fair,	or poor on	having the	

following

Do you own or rent your primary home or do you have some other type of living

		Excellent	Very good	Good	Fair	Poor
a. b.	Well-maintained homes and properties Affordable housing options for adults of varying income levels such as older active adult communities, assisted living and	J	J	J	J	J
c.	communities with shared facilities and outdoor spaces					
С.	step entrance, wider doorways, and first	_	_	_	_	_
1	floor bedrooms and bathrooms					
d.	Well-maintained, safe low-income housing					
e. f.	Well-maintained parks Safe parks					
g.	Public buildings and spaces including					
ъ.	restrooms that are accessible to people of different physical abilities					
h.	Enough benches for resting in public areas					
	like parks, along sidewalks, and around public buildings	П	П	П	П	П
i.	Conveniently located emergency care					
	centers					
	How do you usually get around your commodoctor, running errands, or other things? a. Walk b. Drive yourself		Yes	No	sitingthe	
	c. Have others drive you					
	d. Take a taxi		_			
	e. Use a ride source company so or Lyft					
	f. Use a special transportation s as one for seniors or persons disabilities	ervice, suc with	h			
	g. Use public transportation					
	h. Ride a bike	• • • • • • • • • • • • • • • • • • • •	П	П		

Some other way.....

I do not get out of the house

i.

How often dyou?	o you have contact with family, frie	ends, or n	eighbors w	ho do no	ot livewith	
	Everyday Several times a week, but not ever Once a week Once every 2 or 3 weeks Once a month Less than monthly Never	eryday				
a. I lack co	mpanionship out ated from others	Often	Sometim	<u>.</u>		ever
If you were a day or night	in trouble, do you have friends or fa? Yes No	amily who	o can help y	you at ar	ny timeof t	he
classes or we a. b. c. d. e. f. g. h. i.	Che following sources for continuing orkshops in your community? Department of Recreation and Cult Faith community	nuing	Yes	No O O O O O O		ne
Conveniently l	Excocated entertainment	ellent Vo	ery good	Good	Fair	Poor
venues		J				

b.	Activities geared specifically toward older adults					
c.	Activities that offer senior discounts					
d.	Activities that are affordable to all residents					
e.	Activities that involve both younger and older people					
f.	A variety of cultural activities for diverse populations					
g.	Local schools that involve older adults in events and activities					
h.	Continuing education classes or social clubs to pursue new interests, hobbies or	_	_	_	_	
	passions					
i	Driver education or refresher courses					П

Would you rate your community as excellent, very good, good, fair, or poor onhaving the following?

	Excellent	Very good	Good	Fair	Poor
A range of volunteer activities to choose from					
Volunteer training opportunities to help people perform better in their volunteer roles					
Opportunities for older adults to participate in decision making bodies such as community councils or committees					
Easy to find information on available local volunteer opportunities					
Transportation to and from volunteer activities for those who need it					
	Volunteer training opportunities to help people perform better in their volunteer roles	A range of volunteer activities to choose from	A range of volunteer activities to choose from	A range of volunteer activities to choose from	A range of volunteer activities to choose from

Would you turn to the following resources if you, a family member or friend needed information about services for older adults such as caregiving services, homedelivered meals, home repair, medical transport, or social activities?

		Yes	No	Not sure
a.	Local Senior Centers			
b.	Office of Healthy Aging (formerly Dept. of Elderly Affairs)			
c.	Family or friends			
d.	Local nonprofit organizations			
e.	AARP			
f.	Faith-based organizations like churches or synagogues			
g.	Internet			
h.	Phone book			
i.	Your doctor or other health care professional			
j.	Local government offices like the Health Department			
k.	Library			
1.	Some other source	П		П

Would you rate your community as excellent, very good, good, fair, or poor onhaving the following?

		Excellent	Very good	Good	Fair	Poor
a.	Access to community information in one central source	\square_5	\square_4	\square_3	\square_2	
b.	Clearly displayed printed community information with large lettering Free access to computers and the Internet	\square_5	\square_4	\square_3	\square_2	
c.	in public places such as the library, senior centers or government buildings	\square_5	\square_4	\square_3	\square_2	
d.	Community information that is delivered in person to people who may have difficulty or may not be able to leave their home	\square_5	\square_4	\square_3	\square_2	
	Are you male or female?					
	\square_1 Male \square_2 Female					
	What is your age as of your last birthday?			IN YEAR	LS]	
	What is your current marital status?					
	 □₁ Married □₂ Not married, living with part □₃ Separated □₄ Divorced □₅ Widowed □₆ Never married 	tner				
	Are you or your spouse or partner currently	y a member	of AARP?			
	$ \begin{array}{ccc} \square_1 & \text{Yes} \\ \square_2 & \text{No} \\ \square_0 & \text{Not sure} \end{array} $					

a. b. c. d. e. In general ho	Child/children under 18	Yes 1 1 1 1 1 1 1	No \square_2 \square_2 \square_2 \square_2 \square_2
□ ₅ □ ₄ □ ₃ □ ₂ □ ₁	Excellent Very good Good Fair Poor		
•	y disability, handicap, or chronic disease keep cicipating fully in work, school, housework, or ONE]		• •
$ \begin{array}{c} \square_1 \\ \square_2 \\ \square_3 \\ \square_4 \end{array} $	Yes, myself Yes, my spouse or partner Yes, both me and my spouse or partner No		
What is your	race? [CHECK ALL THAT APPLY]		
$ \begin{array}{c} \square_1 \\ \square_2 \\ \square_3 \\ \square_4 \\ \square_5 \\ \square_6 \end{array} $	Black or African American White or Caucasian Asian American Indian or Alaska Native Native Hawaiian or other Pacific Islander Other, please specify:		

Besides you, do you have any of the following people living in your household?

Thinking about your state and local elections in the last 10 years, how often would you say you vote?	
 .	Always Most of the time About half of the time
-	Seldom Never
Do you consomething e	sider yourself to be a Democrat, a Republican, an Independent, or lse?
	Democrat
\square_2	Republican
	Independent
\square_4	Something else
What was y	our annual household income before taxes in 2020?
\square_1	Less than \$10,000
\square_2	\$10,000 to \$19,999
\square_3	\$20,000 to \$29,999
\square_4	\$30,000 to \$49,999
\square_5	\$50,000 to \$74,999
\square_6	
\square_7	\$100,000 to \$149,999
\square_8	\$150,000 or more

Thank you very much for completing this survey. Your assistance in providing this information is very much appreciated.

Senior Survey Results:

1) How long have you lived in our community?

Ans: 5-15 years (26.1%), Less than 5 (21.7%), 45 or more (21.7%), 15-25 years (13%), 25-35 years (8.7%), 35-45 years (8.7%)

2) How long have you lived in your current residence?

Ans: Less than 5 (39.1%), 5-15 years (21.7%), 15-25 years (17.4%), 35-45 years (8.7%), 45 or more (8.7%), 25-35 years (4.3%)

3) How would you rate your current community as a place for people to live as they age?

Ans: Excellent (50%), Fair (22.7%), Good (18.2%), Very Good (9.1%), Poor (0%)

- 4) Some people find that they need or want to move out of their community as they get older. If you were to consider moving out of your current community, would the following be a major factor, a minor factor, or not a factor at all in your decision to move?
 - a. Your personal safety or security concerns

Ans: No factor (47.4%), Major factor (36.8%), Minor factor (15.8%), Not sure (0%)

b. Wanting to move to an area that has better health care facilities

Ans: No factor (36.8%), Major factor (31.6%), Minor factor (31.6%), Not sure (0%)

c. Wanting to be closer to family

Ans: No factor (40%), Major factor (40%), Minor factor (20%), Not sure (0%)

d. Needing more access to public transportation

Ans: No factor (55%), Minor factor (25%), Major factor (10%), Not sure (10%)

e. Wanting to live in a different climate

Ans: No factor (60%), Minor factor (30%), Major factor (10%), Not sure (0%)

f. Wanting to live in an area that has a lower cost of living

Ans: Minor factor (52.4%), Major factor (33.3%), No factor (14.3%), Not sure (0%)

g. Wanting to live in an area with better opportunities for social interaction

Ans: Minor factor (42.9%), Major factor (28.6%), No factor (28.6%), Not sure (0%)

5) How important is it for you to remain in your current community for as long as possible?

Ans: Somewhat important (40.9%), Very important (31.8%),

Extremely important (18.2%), Not at all important (9.1%), Not very important (0%)

6) Which of the following types of homes best describes where you currently live?

Ans: Single family (54%), Mobile home (18.2%), Apartment (13.6%), Other (9.1%),

Townhouse (4.5%), 2-family (0%), Condominium (0%), Senior housing (0%)

7) Do you own or rent your primary home or do you have some other type of livingarrangement like living with a family member or friend?

Ans: Own (78.3%), Rent (21.7%), Neither (0%)

8) How important is it for you to be able to live independently in your own home as you age?

Ans: Very Important (43.5%), Extremely important (34.8%),

Somewhat important (21.7%), Not very important (0%), Not at all (0%)

9) Some people find that they need to make modifications to their residence to enable them to stay there for as long as possible. Does your current residence need any major repairs, modifications, or changes to enable you to stay there for as long as possible?

Ans: No (52.2%), Not sure (34.8%), Yes (13%)

- 10) Would you rate your community as excellent, very good, good, fair, or poor on having the following?
 - a) Sidewalks that are in good condition, safefor pedestrians, and accessible for wheelchairs or other assistive mobility devices

Ans: Very good (22.7%), Fair (22.7%), Excellent (18.2%), Good (18.2%), Poor (18.2%)

b) Well-lit, accessible, safe streets and intersections for all users

Ans: Good (25%), Very good (20%), Excellent (20%), Poor (20%), Fair (15%)

c) Audio and visual pedestrian crossings

Ans: Good (31.8%), Fair (31.8%), Poor (18.2%), Very good (13.6%), Excellent (4.5%)

d) Separate pathways for bicyclists and pedestrians

Ans: Poor (42.9%), Good (28.6%), Fair (23.8%), Very good (4.8%), Excellent (0%)

e) Well-maintained streets

Ans: Good (36.4%), Fair (22.7%), Poor (18.2%), Excellent (13.6%), Very good (9.1%)

f) Easy to read traffic signs

Ans: Good (40.9%), Very good (31.8%), Excellent (13.6%), Fair (9.1%), Poor (4.5%)

g) Enforced speed limits

Ans: Good (40.9%), Fair (18.2%), Excellent (13.6%), Very good (13.6%), Poor (13.6%)

- 11) Would you rate your community as excellent, very good, good, fair, or poor on having the following?
 - a) Well-maintained homes and properties

Ans: Very good (36.4%), Good (36.4%), Excellent (13.6%), Fair (13.6%), Poor (0%)

b) Affordable housing options for adults of varying income levels such as older active adult communities, assisted living and communities with shared facilities and outdoor spaces Ans: Poor (33.3%), Fair (28.6%), Good (23.8%), Very good (9.5%), Excellent (4.8%)

- c) Homes that are built with things like a no step entrance, wider doorways, and first floor bedrooms and bathrooms
 - Ans: Good (<u>50%</u>), Fair (<u>25%</u>), Poor (<u>15%</u>), Excellent (<u>5%</u>), Very good (<u>5%</u>)
- d) Well-maintained, safe low-income housing
 - Ans: Fair (35%), Good (30%), Poor (30%), Very good (5%), Excellent (0%)
- e) Well-maintained parks
 - Ans: Good (57.1%), Fair (23.8%), Very good (14.3%), Excellent (4.8%), Poor (0%)
- f) Safe parks
 - Ans: Good (60%), Fair (25%), Very good (10%), Excellent (5%), Poor (0%)
- g) Public buildings and spaces including restrooms that are accessible to people of different physical abilities
 - Ans: Good (52.4%), Very good (19%), Poor (19%), Fair (9.8%), Excellent (0%)
- h) Enough benches for resting in public areas like parks, along sidewalks, and around public buildings
 - Ans: Good (47.6%), Fair (33.3%), Very good (9.5%), Excellent (4.8%), Poor (4.8%)
- i) Conveniently located emergency care centers
 - Ans: Good (38.1%), Very good (23.8%), Fair (19%), Poor (14.3%), Excellent (4.8%)
- 12) How do you usually get around your community for things like shopping, visiting the doctor, running errands, or other things?
 - a) Walk

Ans: No (72.7%), Yes (27.3%)

b) Drive yourself

Ans: Yes (100%)

c) Have others drive you

Ans: No (90.9%), Yes (9.1%)

d) Taxi

Ans: No (<u>95.5%</u>), Yes (<u>4.5%</u>)

e) Uber or lyft

Ans: No (95.5%), Yes (4.5%)

f) Special transportation, such as one for persons with disabilities

Ans: No (100%)

g) Public transportation

Ans: No (100%)

h) Bike

Ans: No (81.8%), Yes (18.2%)

i) Other

Ans: No (95.5%), Yes (4.5%)

j) I do not get out of the house

Ans: No (95%), Yes (5%)

13) How frequently do you travel outside of the city of Alachua?

Ans: 2-3 times a week (40.9%), Daily (27.3%), Once a week (22.7%),

Once a month (9.1%), Less than once a month (0%)

14) For what portions of your trips do you depend on others for transportation?

Ans: None (90.9%), Fifty percent (4.5%), Twenty-five percent (4.5%), All (0%),

Seventy-five percent (0%)

15) Which of the following people or organizations do you depend on for transportation?

Ans: Not applicable (73.9%), Spouse (17.4), Relatives (8.7%), Friends (0%),

Public services (0%), Volunteers (0%), Private (0%)

16) Would you say that most of the trips you need to make are to get to (check all that apply)?

Ans: Grocery (25%), Appointments (20.2%), Church (15.5%), Relatives' home (11.9%),

Entertainment (11.9%), Work (7.1%), Senior center (4.8%), Government agency (3.6%)

17) During the past two years, were you unable to make a necessary trip because you could not drive or did not have access to transportation?

Ans: No (76.2%), Not applicable (23.8%), Yes (0%)

18) If you have used a private or paid service for transportation, would you say that it was affordable to meet your ongoing transportation needs?

Ans: Not applicable (95%), No (5%), Yes (0%)

- 19) What kinds of activities would you be interested in participating with other seniors?
 - a) Bingo

Ans: No (70%), Yes (30%)

b) Book club

Ans: No (84.2%), Yes (15.8%)

c) Card games

Ans: No (57.9%), Yes (42.1%)

d) Crafts

Ans: No (63.2%), Yes (36.8%)

e) Dominos

Ans: No (84.2%), Yes (15.8%)

f) Field trips

Ans: Yes (57.9%), No (42.1%)

g) Food banks

Ans: No (88.9%), Yes (11.1%)

h) Puzzles

Ans: No (66.7%), Yes (33.3%)

i) Quilting

Ans: No (77.8%), Yes (22.2%)

j) Others:

Ans: YMCA, Swimming pool, Planting class, Cooking class, Parkinson's exercises, Sports, Pickleball, Playing music, Senior functions at churches, Awareness seminars

20) How often do you have contact with family, friends, or neighbors who do not live with you?

Ans: Everyday (56.5%), Several times a week (34.8%), Once every 2-3 weeks (4.3%),

Once a month (4.3%), Once a week (0%), Less than monthly (0%), Never (0%)

- 21) How often you feel the following?
 - a) I feel a lack of companionship

Ans: Never (52.6%), Rarely (31.6%), Sometimes (10.5%), Often (5.3%)

b) I feel left out

Ans: Never (45%), Rarely (35%), Sometimes (20%), Often (0%)

c) I feel isolated from others

Ans: Never (50%), Rarely (27.3%), Sometimes (18.2%), Often (4.5%)

22) If you were in trouble, do you have friends or family who can help you at any time of the day or night?

Ans: Yes (81.8%), No (18.2%)

- 23) Do you use the following sources for continuing education or self-improvement classes or workshops in your community?
 - a) Department of recreation and culture

Ans: No (68.4%), Yes (31.6%)

b) Faith community

Ans: Yes (52.9%), No (47.1%)

c) Local organization or business

Ans: No (93.3%), Yes (6.7%)

d) Community center

Ans: No (87.5%), Yes (12.5%)

e) Senior center

Ans: No (62.5%), Yes (37.5%)

f) Offerings through my work

Ans: No (100%)

g) Online programs

Ans: Yes (<u>53.3%</u>), No (<u>46.7%</u>)

h) Other

Ans: No (66.7%), Yes (33.3%)

i) I do not participate in any continuing education/classes

Ans: No (57.1%), Yes (42.9%)

- 24) Would you rate your community as excellent, very good, good, fair, or poor on having the following?
 - a) Conveniently located entertainment venues

Ans: Good (47.4%), Fair (26.3%), Poor (15.8%), Excellent (5.3%), Very good (5.3%)

b) Activities geared specifically toward older adults

Ans: Fair (44.4%), Good (22.2%), Poor (22.2%), Very good (11.1%), Excellent (0%)

c) Activities that offer senior discounts

Ans: Fair (55.6%), Good (22.2%), Poor (22.2%), Very good (0%), Excellent (0%)

d) Activities that are affordable to all residents

Ans: Fair (52.6%), Good (31.6%), Poor (10.5%), Excellent (5.3%), Very good (0%)

e) Activities that involve both younger and older people

Ans: Good (42.1%), Fair (36.8%), Poor (15.8%), Excellent (5.3%), Very good (0%)

f) A variety of cultural activities for diverse populations

Ans: Fair (52.9%), Good (23.5%), Poor (17.6%), Excellent (5.9%), Very good (0%)

g) Local schools that involve older adults in events and activities

Ans: Poor (37.5%), Fair (31.3%), Good (25%), Excellent (6.3%), Very good (0%)

h) Continuing education classes/clubs

Ans: Good (38.9%), Poor (38.9%), Fair (16.7%), Excellent (5.6%), Very good (0%)

i) Driver education refresher courses

Ans: Fair (41.2%), Poor (41.2%), Good (17.6%), Very good (0%), Excellent (0%)

- 25) Would you rate your community as excellent, very good, good, fair, or poor on having the following?
 - a) A range of volunteer activities to choose from

Ans: Good (50%), Fair (22.2%), Excellent (11.1%), Poor (11.1%), Very good (5.6%)

- b) Volunteer training opportunities to help people perform better in their volunteer roles Ans: Good (50%), Fair (22.2%), Poor (22.2%), Excellent (5.6%), Very good (0%)
- c) Opportunities for older adults to participate in decision making bodies such as community councils or committees

Ans: Good (31.6%), Fair (31.6%), Poor (15.8%), Excellent (10.5%), Very good (10.5%)

d) Easy to find info on available local volunteer opportunities

Ans: Poor (31.6%), Fair (31.6%), Good (21.1%), Excellent (10.5%), Very good (5.3%)

e) Transportation to and from volunteer activities

Ans: Fair (43.8%), Poor (31.3%), Good (25%), Very good (0%), Excellent (0%)

- 26) Would you turn to the following resources if you, a family member or friend needed information about services for older adults such as caregiving services, home delivered meals, home repair, medical transport, or social activities?
 - a) Local senior centers

Ans: Yes (45%), Not sure (40%), No (15%)

b) Office of healthy aging

Ans: Yes (50%), Not sure (38.9%), No (11.1%)

c) Family or friends

Ans: Yes (89.5%), Not sure (10.5%)

d) Local nonprofits

Ans: Yes (38.9%), Not sure (38.9%), No (22.2%)

e) AARP

Ans: Yes (43.8%), Not sure (37.5%), No (18.8%)

f) Churches

Ans: Yes (61.1%), Not sure (22.2%), No (16.7%)

g) Internet

Ans: Yes (61.1%), Not sure (22.2%), No (16.7%)

h) Phone book

Ans: No (76.5%), Yes (11.8%), Not sure (11.8%)

i) Your doctor

Ans: Yes (66.7%), Not sure (16.7%), No (16.7%)

j) Local government

Ans: Yes (47.1%), Not sure (41.2%), No (11.8%)

k) Library

Ans: Not sure (47.4%), Yes (42.1%), No (10.5%)

27) Are you male or female?

Ans: Female (66.7%), Male (33.3%)

- 28) What is your age as of your last birthday? <u>AVERAGE -> 60.9</u> [AGE IN YEARS]
- 29) What is your current marital status?

Ans: Married (52.4%), Widowed (19%), Living w/ partner (14.3%), Divorced (14.3%)

Separated (0%), Never married (0%)

30) Are you or your spouse or partner currently a member of AARP?

Ans: Yes (61.9%), No (38.1%)

- 31) Besides you, do you have any of the following people living in your household?
 - a) Children under 18

Ans: No (95.2%), Yes (4.8%)

b) Children over 18

Ans: No (90%), Yes (10%)

c) Children away at college

Ans: No (100%)

d) Parents

Ans: No (100%)

e) Other adult relative/friend over 18

Ans: No (90%), Yes (10%)

32) In general, how would you rate your health?

Ans: Very good (45%), Good (45%), Excellent (5%), Fair (5%), Poor (0%)

33) Does any disability, handicap, or chronic disease keep you or your spouse or partnerfrom participating fully in work, school, housework, or other activities?

Ans: Neither (66.7%), Yes, me (28.6%), Yes, both (4.8%), Yes, spouse (0%)

34) What is your race?

Ans: White (72.7%), Black (13.6%), Asian (4.5%), Indian (4.5%), Other (4.5%), Pacific Islander (0%)

35) Thinking about your state and local elections in the last 10 years, how often would you say you vote?

Ans: Always (59.1%), Most of the time (40.9%), Half the time (0%), Seldom (0%), Never (0%)

36) What was your annual household income before taxes in 2020?

Ans: 50k-74.9k (36.8%), 75k-99.9k (15.8%), 30k-49.9k (15.8%), 20k-29.9k (10.5%)

Less than 10k (10.5%), 100k-149.9k (5.3%), 10k-19.9k (5.3%), 150k or more (0%)